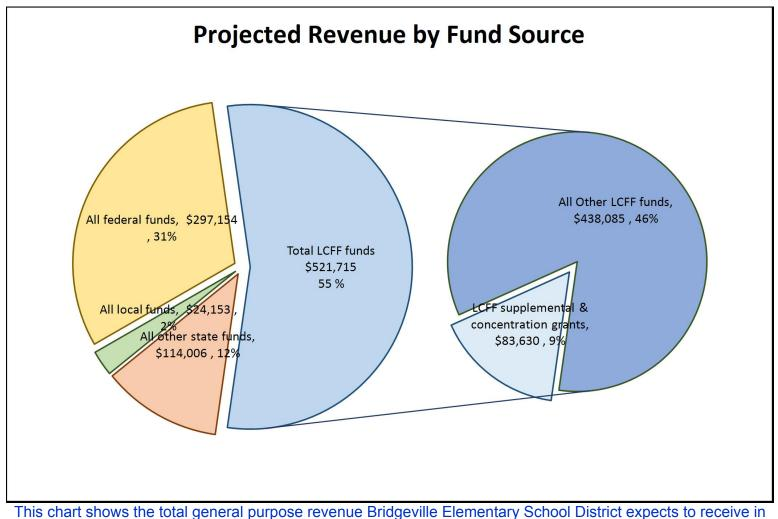


# **LCFF Budget Overview for Parents**

Local Educational Agency (LEA) Name: Bridgeville Elementary School District CDS Code: 12627296007710 School Year: 2022-23 LEA contact information: Don Boyd Superintendent/Principal dboyd@bridgevilleschool.org 707-777-3311

School districts receive funding from different sources: state funds under the Local Control Funding Formula (LCFF), other state funds, local funds, and federal funds. LCFF funds include a base level of funding for all LEAs and extra funding - called "supplemental and concentration" grants - to LEAs based on the enrollment of high needs students (foster youth, English learners, and low-income students).

#### **Budget Overview for the 2022-23 School Year**

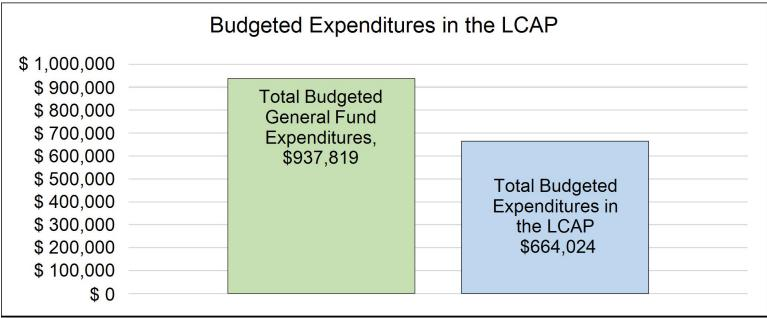


the coming year from all sources.

The text description for the above chart is as follows: The total revenue projected for Bridgeville Elementary School District is \$957,028, of which \$521715 is Local Control Funding Formula (LCFF), \$114006 is other state funds, \$24153 is local funds, and \$297154 is federal funds. Of the \$521715 in LCFF Funds, \$83630 is generated based on the enrollment of high needs students (foster youth, English learner, and low-income students).

#### **LCFF Budget Overview for Parents**

The LCFF gives school districts more flexibility in deciding how to use state funds. In exchange, school districts must work with parents, educators, students, and the community to develop a Local Control and Accountability Plan (LCAP) that shows how they will use these funds to serve students.



This chart provides a quick summary of how much Bridgeville Elementary School District plans to spend for 2022-23. It shows how much of the total is tied to planned actions and services in the LCAP.

The text description of the above chart is as follows: Bridgeville Elementary School District plans to spend \$937819 for the 2022-23 school year. Of that amount, \$664024 is tied to actions/services in the LCAP and \$273,795 is not included in the LCAP. The budgeted expenditures that are not included in the LCAP will be used for the following:

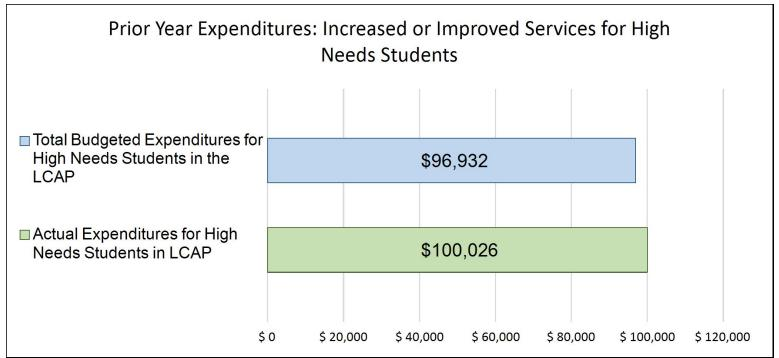
Central Office Expenses, Administrative costs, Insurance, Audit fees, Legal Fees

#### Increased or Improved Services for High Needs Students in the LCAP for the 2022-23 School Year

In 2022-23, Bridgeville Elementary School District is projecting it will receive \$83630 based on the enrollment of foster youth, English learner, and low-income students. Bridgeville Elementary School District must describe how it intends to increase or improve services for high needs students in the LCAP. Bridgeville Elementary School District plans to spend \$111116 towards meeting this requirement, as described in the LCAP.

#### **LCFF Budget Overview for Parents**

#### Update on Increased or Improved Services for High Needs Students in 2021-22



This chart compares what Bridgeville Elementary School District budgeted last year in the LCAP for actions and services that contribute to increasing or improving services for high needs students with what Bridgeville Elementary School District estimates it has spent on actions and services that contribute to increasing or improving services for high needs students in the current year.

The text description of the above chart is as follows: In 2021-22, Bridgeville Elementary School District's LCAP budgeted \$96932 for planned actions to increase or improve services for high needs students. Bridgeville Elementary School District actually spent \$100026 for actions to increase or improve services for high needs students in 2021-22.



# Supplement to the Annual Update to the 2021–22 Local Control and Accountability Plan

Local Educational Agency (LEA) Name	Contact Name and Title	Email and Phone
Bridgeville Elementary School District	Don Boyd	dboyd@bridgevilleschool.org
	Superintendent/Principal	707-777-3311

California's 2021–22 Budget Act, the federal American Rescue Plan Act of 2021, and other state and federal relief acts have provided local educational agencies (LEAs) with a significant increase in funding to support students, teachers, staff, and their communities in recovering from the COVID-19 pandemic and to address the impacts of distance learning on students. The following is a one-time mid-year report to the local governing board or body and educational partners related to engagement on, and implementation of, these Acts.

A description of how and when the LEA engaged, or plans to engage, its educational partners on the use of funds provided through the Budget Act of 2021 that were not included in the 2020–21 Local Control and Accountability Plan (LCAP).

N/A All funds were included in the LCAP

A description of how the LEA used, or plans to use, the additional concentration grant add-on funding it received to increase the number of staff who provide direct services to students on school campuses with an enrollment of students who are low-income, English learners, and/or foster youth that is greater than 55 percent.

A description of how and when the LEA engaged its educational partners on the use of one-time federal funds received that are intended to support recovery from the COVID-19 pandemic and the impacts of distance learning on pupils.

In a partnership with HCOE in regards to CSI specifically, students, parents and employees were asked about the needs of their learners. The needs that have been identified included the need for more academic intervention, and support with the learning loss created by the pandemic. When asked, the facilitators expressed similar concerns. All community stakeholders have the opportunity to participate in the open board meetings for the adoption of the LCAP, which includes the ESSER funds.

A description of how the LEA is implementing the federal American Rescue Plan Act and federal Elementary and Secondary School Emergency Relief expenditure plan, and the successes and challenges experienced during implementation.

A description of how the LEA is using its fiscal resources received for the 2021–22 school year in a manner that is consistent with the applicable plans and is aligned with the LEA's 2021–22 LCAP and Annual Update.

The fiscal resources are being used in a way that aligns with the LCAP and the plans submitted previously. The funds supported and will continue to support academics, school engagement, EL learners, foster youth, and learners that were impacted by distance learning.

# Instructions for the Supplement to the Annual Update for the 2021–22 Local Control and Accountability Plan Year

For additional questions or technical assistance related to the completion of the Supplement to the Annual Update to the 2021–22 Local Control and Accountability Plan (LCAP), please contact the local county office of education (COE), or the California Department of Education's (CDE's) Local Agency Systems Support Office, by phone at 916-319-0809 or by email at <a href="https://www.uccenterlaw.org">Lcff@cde.ca.gov</a>.

#### Introduction

California's 2021–22 Budget Act, the federal American Rescue Plan Act of 2021, and other state and federal relief acts have provided local educational agencies (LEAs) with a significant increase in funding to support students, teachers, staff, and their communities in recovering from the COVID-19 pandemic and to address the impacts of distance learning on students. Section 124(e) of Assembly Bill 130 requires LEAs to present an update on the Annual Update to the 2021–22 LCAP and Budget Overview for Parents on or before February 28, 2022, at a regularly scheduled meeting of the governing board or body of the LEA. At this meeting, the LEA must include all of the following:

- The Supplement to the Annual Update for the 2021–22 LCAP (2021–22 Supplement);
- All available mid-year outcome data related to metrics identified in the 2021–22 LCAP; and
- Mid-year expenditure and implementation data on all actions identified in the 2021–22 LCAP.

When reporting available mid-year outcome, expenditure, and implementation data, LEAs have flexibility to provide this information as best suits the local context, provided that it is succinct and contains a level of detail that is meaningful and accessible for the LEA's educational partners.

The 2021–22 Supplement is considered part of the 2022–23 LCAP for the purposes of adoption, review, and approval, and must be included with the LCAP as follows:

- The 2022–23 Budget Overview for Parents
- The 2021–22 Supplement
- The 2022–23 LCAP
- The Action Tables for the 2022–23 LCAP
- The Instructions for the LCAP Template

As such, the 2021–22 Supplement will be submitted for review and approval as part of the LEA's 2022–23 LCAP.

#### Instructions

Respond to the following prompts, as required. In responding to these prompts, LEAs must, to the greatest extent practicable, provide succinct responses that contain a level of detail that will be meaningful and accessible for the LEA's educational partners and the broader public and must, to the greatest extent practicable, use language that is understandable and accessible to parents.

In responding to these prompts, the LEA has flexibility to reference information provided in other planning documents. An LEA that chooses to reference information provided in other planning documents must identify the plan(s) being referenced, where the plan(s) are located (such as

a link to a web page), and where in the plan the information being referenced may be found.

**Prompt 1:** "A description of how and when the LEA engaged, or plans to engage, its educational partners on the use of funds provided through the Budget Act of 2021 that were not included in the 2020–21 Local Control and Accountability Plan (LCAP)."

In general, LEAs have flexibility in deciding what funds are included in the LCAP and to what extent those funds are included. If the LEA received funding through the Budget Act of 2021 that it would have typically included within its LCAP, identify the funds provided in the Budget Act of 2021 that were not included in the LCAP and provide a description of how the LEA has engaged its educational partners on the use of funds. If an LEA included the applicable funds in its adopted 2021–22 LCAP, provide this explanation.

**Prompt 2:** "A description of how LEA used, or plans to use, the concentration grant add-on funding it received to increase the number of staff who provide direct services to students on school campuses with an enrollment of students who are low-income, English learners, and/or foster youth that is greater than 55 percent."

If LEA does not receive a concentration grant or the concentration grant add-on, provide this explanation.

Describe how the LEA is using, or plans to use, the concentration grant add-on funds received consistent with California *Education Code* Section 42238.02, as amended, to increase the number of certificated staff, classified staff, or both, including custodial staff, who provide direct services to students on school campuses with greater than 55 percent unduplicated pupil enrollment, as compared to schools with an enrollment of unduplicated students that is equal to or less than 55 percent.

In the event that the additional concentration grant add-on is not sufficient to increase the number of staff providing direct services to students at a school with an enrollment of unduplicated students that is greater than 55 percent, describe how the LEA is using the funds to retain staff providing direct services to students at a school with an enrollment of unduplicated students of unduplicated students that is greater than 55 percent.

**Prompt 3:** "A description of how and when the LEA engaged its educational partners on the use of one-time federal funds received that are intended to support recovery from the COVID-19 pandemic and the impacts of distance learning on pupils."

If the LEA did not receive one-time federal funding to support recovery from the COVID-19 pandemic and the impacts of distance learning on students, provide this explanation.

Describe how and when the LEA engaged its educational partners on the use of one-time federal funds it received that are intended to support recovery from the COVID-19 pandemic and the impacts of distance learning on students. See the COVID-19 Relief Funding Summary Sheet web page (<u>https://www.cde.ca.gov/fg/cr/relieffunds.asp</u>) for a listing of COVID-19 relief funding and the Federal Stimulus Funding web page (<u>https://www.cde.ca.gov/fg/cr/relieffunds.asp</u>) for a listing of COVID-19 relief funding and the Federal Stimulus Funding web page (<u>https://www.cde.ca.gov/fg/cr/</u>) for additional information on these funds. The LEA is not required to describe engagement that has taken place related to state funds.

Prompt 4: "A description of how the LEA is implementing the federal American Rescue Plan Act and federal Elementary and Secondary

School Emergency Relief expenditure plan, and the successes and challenges experienced during implementation."

If an LEA does not receive ESSER III funding, provide this explanation.

Describe the LEA's implementation of its efforts to maintain the health and safety of students, educators, and other staff and ensure the continuity of services, as required by the federal American Rescue Plan Act of 2021, and its implementation of the federal Elementary and Secondary School Emergency Relief (ESSER) expenditure plan to date, including successes and challenges.

**Prompt 5:** "A description of how the LEA is using its fiscal resources received for the 2021–22 school year in a manner that is consistent with the applicable plans and is aligned with the LEA's 2021–22 LCAP and Annual Update."

Summarize how the LEA is using its fiscal resources received for the 2021–22 school year to implement the requirements of applicable plans in a manner that is aligned with the LEA's 2021–22 LCAP. For purposes of responding to this prompt, "applicable plans" include the Safe Return to In-Person Instruction and Continuity of Services Plan and the ESSER III Expenditure Plan.

California Department of Education November 2021



## **Local Control Accountability Plan**

The instructions for completing the Local Control and Accountability Plan (LCAP) follow the template.

Local Educational Agency (LEA) Name	Contact Name and Title	Email and Phone
Bridgeville Elementary School District	Don Boyd	dboyd@bridgevilleschool.org
	Superintendent/Principal	707-777-3311

#### Plan Summary [2022-23]

#### **General Information**

A description of the LEA, its schools, and its students in grades transitional kindergarten-12, as applicable to the LEA.

Bridgeville School District is a very small one-school district that serves on average 40 to 50 students grades TK-8. The District is vast (approximately 500 square miles), remote, and economically depressed. The school has three self-contained classrooms and three regular education teachers as well as a 0.3 FTE RST. No English Learners or Foster Youth are currently enrolled in Bridgeville and more than 90% of the student population is socio-economically disadvantaged. Due to the high percentage of low income students, all school programs designed to assist these students are implemented schoolwide.

#### **Reflections: Successes**

A description of successes and/or progress based on a review of the California School Dashboard (Dashboard) and local data.

In-person instruction was possible due to the small cohort size of the student population throughout the 2021-22 school year. Attendance rate was addressed with the goal of increasing attendance (CSI support). Increased resources and staffing were provided to support unanticipated Special Education special needs students.

#### **Reflections: Identified Need**

A description of any areas that need significant improvement based on a review of Dashboard and local data, including any areas of low performance and significant performance gaps among student groups on Dashboard indicators, and any steps taken to address those areas.

Continued improvement in attendance is needed. Improved student performance as measured by State academic assessments is also a priority.

#### **LCAP Highlights**

A brief overview of the LCAP, including any key features that should be emphasized.

The key features of this year's LCAP are student academic support (particularly in the CCSS subjects), support of whole student through a broad course of study including a music program and a school climate program, teacher support through professional development related to CCSS instructional methods and technology integration, a focus on maintaining school safety and a positive school culture, and continued support for our special needs student population.

#### **Comprehensive Support and Improvement**

An LEA with a school or schools eligible for comprehensive support and improvement must respond to the following prompts.

#### Schools Identified

A list of the schools in the LEA that are eligible for comprehensive support and improvement.

Bridgeville Elementary School

#### Support for Identified Schools

A description of how the LEA has or will support its eligible schools in developing comprehensive support and improvement plans.

As a single-school district, the "district" is the "school" identified for CSI. Bridgeville is working with the Humboldt County Office of Education in developing and implementing a CSI plan to support all students in attendance and academic achievement. The part-time administrator's time was/may be increased to include time to develop and implement this plan, which will be informed by state indicators, based on a school-level needs assessment, rooted in evidence based interventions, and address any resource inequities that may exist.

#### Monitoring and Evaluating Effectiveness

A description of how the LEA will monitor and evaluate the plan to support student and school improvement.

Bridgeville ESD will follow monitoring strategies as recommended by the Humboldt County Office of Education to ensure continued improvement in student academic achievement and student attendance. Attendance monitoring practices will be in place daily. Student progress will be evaluated using local measures administered by classroom teachers, as results of state assessments are not valid or reliable and are not reported due to the small school population. In addition, Bridgeville School will work with HCOE to develop capacity around on-going formative improvement monitoring practices for schools with small numbers. Effectiveness will be reviewed annually and reported to stakeholders.

#### **Engaging Educational Partners**

A summary of the process used to engage educational partners and how this engagement was considered before finalizing the LCAP.

The District enrollment is currently 48 students from 20 households. Stakeholder involvement and input takes place continually throughout the school year via telephone, digital surveys, parent/teacher/student conferences and the opportunity to talk to staff and administration inperson is ongoing daily. Board meetings are held the 2nd Wednesday of each month, excepting July, and the public is always invited. The District overwhelmingly passed a General Obligation Bond in March 2020 to address facilities and transportation needs demonstrating high community support for the school. Due to Covid-19 Parent/Teacher conferences were held during the 2021-22 on request of the parent or advise of the teacher.

A summary of the feedback provided by specific educational partners.

At the 5-18-21 meeting the LCAP draft Annual Review was approved. There are no certificated or classified bargaining units but all staff input is taken and considered. There are no English Learners in the district, therefore there is no ELAC. The SSC serves as the LCAP Parent Advisory Committee. HCOE/CSI committee gathered student, teacher, parents and other staff input on the local climate and educational climate.

A description of the aspects of the LCAP that were influenced by specific input from educational partners.

The District is continuing with facilities and transportation improvements as indicated on the Bond project list. Considering input from the school community and direction from State and local health agencies the District implemented comprehensive health and safety measures in response to COVID19. With direction from the School Board and families the District is continuing current LCAP goals. Practices to reduce the high chronic attendance and suspension rates will be added. The District also responded to the mode of instruction survey at the beginning of the school year by offering in-person instruction to 41 students and distance learning to 4 students.

### **Goals and Actions**

#### Goal

Goal #	Description
1	All students will attain proficiency in the core content areas

An explanation of why the LEA has developed this goal.

Academic achievement is one of the fundamental purposes of public education. Due to the small number of students being tested at Bridgeville School group test score results are not made public. However, the most recent State testing indicated that District averages were significantly below standard in ELA and Math. For both of these reasons this goal has been established and will remain ongoing through 2023-24.

#### Measuring and Reporting Results

Metric	Baseline	Year 1 Outcome	Year 2 Outcome	Year 3 Outcome	Desired Outcome for 2023–24
State Priority 4: Standardized Test performance ELA (CAASSP/SBAC results)	2019 District average was 86.2 points below standard in ELA	CAASSP results were not reported in 2021 due to COVID, additionally our small cohort size results are not reported due to confidentiality and reliability concerns.			At state average, equivalent to Green on Dashboard
State Priority 7: Teacher schedules, grades and report cards and IEP records include all required areas of study including English Language Arts, Math, Science, History/Social	All students (100%) including unduplicated pupils have access and are enrolled in all required areas of study	All students including SWD and others in unduplicated groups were enrolled in a broad course of study.			100%

Metric	Baseline	Year 1 Outcome	Year 2 Outcome	Year 3 Outcome	Desired Outcome for 2023–24
Science, Music, and Physical Education.					
State Priority 8: Local Metric: Growth on District ELA benchmark assessments -as shown on Local Report Cards (Report Card Rubric is as follows: 1 = Grade level standard not yet met, 2=Grade level standard nearly met, 3=Grade level standard met, 4=Grade level standard exceeded)	100% of students showed growth of 1 point or more from Trimester 1 to trimester 3 in CCSS ELA	Less than 100% showed growth of 1 point or more from Trimester 1 to trimester 3 in CCSS ELA			100%
State Priority 8: California Physical Fitness Test results scoring in Healthy Fitness Zone	Of students tested in 2018-19 75% scored in the HFZ on 5 or more of 6 standards	No results were available, as fewer than 10 students were tested			Maintain 75%
State Priority 8: Registration records of student participation in site level and/or county History Day, Science	100% participation in academic or VPA events	100% of students participated in events which demonstrated success.			Maintain 100%

Metric	Baseline	Year 1 Outcome	Year 2 Outcome	Year 3 Outcome	Desired Outcome for 2023–24
Fair and other academic related competitions and Visual Performing Arts performance events (grades 48)					
State Priority 4: Standardized Test performance Math (CAASSP/SBAC results)	2019 District average was 115.4 points below standard	CAASSP results were not reported in 2021 due to COVID, additionally our small cohort size results are not reported due to confidentiality and reliability concerns.			At state average, equivalent to Green on Dashboard
State Priority 8: Local Metric: Growth on District Math benchmark assessments -as shown on Local Report Cards	100% of students showed growth of 1 point or more from Trimester 1 to trimester 3 in CCSS Mathematics	Less than 100% showed growth of 1 point or more from Trimester 1 to trimester 3 in CCSS Mathematics			100%
State Priority 4: Standardized Test performance Science (CAASSP/SBAC results)	No results are available, fewer than 10 tested	No results were available, as fewer than 10 students were tested			Compile 3-year trend, increasing average from 2019

Metric	Baseline	Year 1 Outcome	Year 2 Outcome	Year 3 Outcome	Desired Outcome for 2023–24
State Priority 1: Personnel records of teacher credentials and assignments	100% of teachers are properly credentialed 2020-21	100% of teachers are properly credentialed 2020-21			Maintain 100% properly credentialed
State Priority 1: Annual Board resolution of sufficiency of instructional materials, and purchase order records of core and supplemental instructional materials purchased	100% including SWD had access to state standards aligned IM	100% including SWD had access to state standards aligned IM			100% including SWD will have access to state standards aligned IM
State Priority 2: State Standards-based report cards which document classroom implementation of CCSS and staff meeting and professional development records	100% of classrooms implemented CCSS aligned instruction and all teachers have participated in CCSS training and/or lesson development activities	100% of classrooms implemented CCSS aligned instruction and all teachers participated in CCSS lesson development.			CCSS aligned instruction will be fully implemented in 100% of classrooms; all teachers will have participated in CCSS professional learning activities

## Actions

Action #	Title	Description	Total Funds	Contributing
1.1	CSS Professional Development	1.1 Provide opportunity and compensation for quality staff development (especially for CSS curriculum and instructional practices)	\$10,000.00	No
1.2	Certificated Staff	1.2. Retain highly qualified teachers (we are at 100%)	\$129,058.00	No

Action #	Title	Description	Total Funds	Contributing
1.3	Instructional Materials	1.3. Purchase sufficient materials to supplement the math curriculum for all students and continue Nat. Geo. ELA purchases to complete curriculum materials for all grades and students, including unduplicated pupils, to ensure access to high quality and modern instructional materials aligned to CCSS	\$33,032.00	No
1.4	Student Events and Enrichment	1.4 Support students, including unduplicated pupils and SWD, with Spelling Bee, GATE, History Day and Science Fair projects	\$500.00	No
1.5	PE and Athletics	1.5 To support physical fitness and health awareness with athletic programs and activities for all students including unduplicated pupils and SWD.	\$500.00	No
1.6	Foster Youth and Homeless	1.6 Provide support for Foster Youth and Homeless students through contract with regional district for a regional Foster Youth and Homeless Liaison position	\$500.00	Yes
1.7	Additional Resources for Home Use	1.7 Provide unduplicated pupils with increased support and services to better their home learning environment, including but not limited to purchasing computers for student checkout for home use, materials and supplies needed to be successful in the home environment (textbooks, calculators, binders, paper, pens, pencils, highlighters, literature books, books on tape, etc.).	\$540.00	Yes
1.8	Student Recognition	Plan and promote events highlighting student successes including attendance rewards and special recognition lunches.	\$225.00	No

Action #	Title	Description	Total Funds	Contributing
1.9	PD for Social Emotional Health	Professional development support for teachers who work with students in poverty, foster youth, homeless youth, and students who have experienced trauma or neglect. Cost included in PD budget in Action 1		No
1.10	Afterschool Program	Afterschool Program - Provide reading and literacy support programs, physical fitness and health awareness with athletic programs, and support for student projects and participation in events aligned with classroom instruction	\$31,000.00	No
1.11	Increased certificated staffing	Provide maximum number of certificated staff possible to keep class sizes low and grade spans to 4 grades or less to ensure more individualized learning practices (differentiated instruction, tutoring, etc.) can be implemented to support unduplicated pupils.	\$65,417.00	Yes
1.12	Music program	Provide music program to increase VPA instructional opportunities particularly for low-income students and also to ensure broad course of study metric is met for all. (0.2FTE Music Teacher)	\$12,348.00	Yes

#### Goal Analysis [2021-22]

An analysis of how this goal was carried out in the previous year. A description of any substantive differences in planned actions and actual implementation of these actions.

No differences

An explanation of material differences between Budgeted Expenditures and Estimated Actual Expenditures and/or Planned Percentages of Improved Services and Estimated Actual Percentages of Improved Services.

No differences

An explanation of how effective the specific actions were in making progress toward the goal.

With dealing with "learning loss" the district feels is to play "catch-up" and then determine if we are making adequate progress toward the goal

A description of any changes made to the planned goal, metrics, desired outcomes, or actions for the coming year that resulted from reflections on prior practice.

No changes

A report of the Total Estimated Actual Expenditures for last year's actions may be found in the Annual Update Table. A report of the Estimated Actual Percentages of Improved Services for last year's actions may be found in the Contributing Actions Annual Update Table. Table.

## **Goals and Actions**

#### Goal

Goal #	Description
2	Develop and maintain a technologically progressive school

An explanation of why the LEA has developed this goal.

Technology is an ongoing goal. In the past the state of technology in the District both hardware and instructional implementation was not adequate. The District has made progress to address this need and the goal is ongoing. The geographical vastness and remoteness of the District also present an ongoing challenge to clear internet accessibility for all of our families. Funding for significant improvement in technology was secured in March 2020 by the passage of a 1.2 M GOB bond by District voters as well as funding from the CSI grant.

#### **Measuring and Reporting Results**

Metric	Baseline	Year 1 Outcome	Year 2 Outcome	Year 3 Outcome	Desired Outcome for 2023–24
Local Indicator: Inventory records and purchase orders of technology devices	1:1 technology device to student (including unduplicated pupils) ratio.	1:1 technology device to student (including unduplicated pupils) ratio was maintained.			Maintain 1:1
Local Indicator: 4th- 8th grade classroom records of technology integrated projects	2 Technology integrated projects completed in grades 48 in 201718	A minimum of 3 Technology integrated projects were completed in grades 48			Students in grades 4- 8 will complete 5 or more projects requiring the application of technology
State Priority 7: Class schedules, purchase orders and contracts of VPA and other performances and	All classes participated in one or more field trips per trimester and all classes attended	All classes participated in one or more field trips.			Maintain All

2022-23 Local Control Accountability Plan for Bridgeville Elementary School District

Metric	Baseline	Year 1 Outcome	Year 2 Outcome	Year 3 Outcome	Desired Outcome for 2023–24
fees associated with field trip locations	school funded guest presenters and performances.				

#### Actions

Action #	Title	Description	Total Funds	Contributing
2.1	PD in Technology	2.1. Provide professional development for integrating technology based teaching strategies into classroom practice and to balance direct instruction with project oriented teaching and learning methods.	\$13,565.00	No
2.2	Technology resources	2.2. Purchase technology devices and curriculum in grades 4-8. Purchase internet connection contract and needed technology to keep school online with required bandwidth and WiFi. Costs will be paid as part of GOB Bond.		No
2.3	Field trips and guest performers	2.3. Provide field trips and guest presenters, teachers and performers.	\$2,574.00	Yes
2.4	Digital Citizenship	<ul><li>2.4. Provide staff and student trainings on responsible digital citizenship and Internet safety. Included in PD budget Goal 1, Action 1</li></ul>		No

#### Goal Analysis [2021-22]

An analysis of how this goal was carried out in the previous year.

A description of any substantive differences in planned actions and actual implementation of these actions.

No differences

An explanation of material differences between Budgeted Expenditures and Estimated Actual Expenditures and/or Planned Percentages of Improved Services and Estimated Actual Percentages of Improved Services.

No differences

An explanation of how effective the specific actions were in making progress toward the goal.

The District with the assistance of the HCOE to achieve reliable internet, feel we are in a solid position of having continual reliable internet.

A description of any changes made to the planned goal, metrics, desired outcomes, or actions for the coming year that resulted from reflections on prior practice.

No changes

A report of the Total Estimated Actual Expenditures for last year's actions may be found in the Annual Update Table. A report of the Estimated Actual Percentages of Improved Services for last year's actions may be found in the Contributing Actions Annual Update Table.

### **Goals and Actions**

#### Goal

Goal #	Description
3	Provide a safe and secure environment for all staff and students

An explanation of why the LEA has developed this goal.

Health and safety are fundamental to academic achievement and education in general. A secure, safe, and aesthetically impressive campus fosters a positive attitude for the entire school community which can improve academic achievement. In addition, Bridgeville School is funded using the Necessary Small School model and enrollment triggers large funding increases which allows the District to offer smaller class sizes and more leaning opportunities. A safe, healthy, beautiful campus is a more attractive option for parents when choosing a school for their children. The need to maintain a safe and secure environment was emphasized in March of 2020 when District voters overwhelmingly supported a 1.2 million dollar GOB for Bridgeville School.

#### **Measuring and Reporting Results**

Metric	Baseline	Year 1 Outcome	Year 2 Outcome	Year 3 Outcome	Desired Outcome for 2023–24
State Priority 1: Safety Inspection recommendations reports with dates	All Safety Inspection recommendations were completed within 6 months.	All Safety Inspection recommendations were completed within 6 months.			Maintain All
Local Indicator: School schedules and records of monthly and yearly safety drills (Fire, Earthquake, Lockdown, Evacuation)	All monthly and yearly safety drills (Fire, Earthquake, Lockdown, Evacuation, Bus Evacuation) were completed as required/scheduled.	Safety drills (Fire, Earthquake, Evacuation) were completed.			Maintain All

Metric	Baseline	Year 1 Outcome	Year 2 Outcome	Year 3 Outcome	Desired Outcome for 2023–24
State Priority 1: FIT report and SARC	"Good" rating overall as measured by the FIT 2020-21	2021-22 FIT overall rating was "Good"			Maintain Overall Good rating
Sate Priority 5: State Attendance Rate	School attendance rate 2019-20 - 89.5%	UPDATE Attendance rate			95%
State Priority 6: Local survey of school safety and connectedness for parents, students and staff	80% of parents indicated their child(ren) felt safe at school on the 2020-21 school climate survey. Data on school connectedness was not collected. No data is currently available for both elements from all 3 groups. Baseline to be established in 2021-22	No data is currently available for both elements from all 3 groups. Baseline to be established in 2022- 23			95% of participants in each group (parents, students, staff) will report feeling both safe and connected to school
State Priority 6: State Rates for Suspensions	Student suspension rates less than 2.7% 2018-19	Suspension rate was less than 5%			Less than 5%
State Priority 6: State Chronic absenteeism rate	Chronic absenteeism 26.5% in 2018-19	Chronic Absenteeism rate was not less than 5%			Less than 5%
	0% 2020-21	0%			Maintain 0%

Metric	Baseline	Year 1 Outcome	Year 2 Outcome	Year 3 Outcome	Desired Outcome for 2023–24
State Priority 6: Middle school dropout rates					
State Priority 6: State Rates for Expulsions	0% 2020-21	0%			Maintain 0%

#### Actions

Action #	Title	Description	Total Funds	Contributing
3.1	Safety Drills	3.1. Implement plans and drills to support knowledge and training of safety measures	\$250.00	No
3.2	Social/Emotional Health Programs	3.2. Implement programs that support the emotional and physical well- being of all students, including unduplicated pupils and SWD, and staff	\$3,300.00	No
3.3	Attendance Incentives	3.3. Promote opportunities and incentives to increase attendance rates for all students especially unduplicated pupils	\$100.00	No
3.4	Facilities Maintanence	3.4 Ensure school facilities are maintained and safe	\$89,969.00	No
3.5	Home/School Transportation	3.5 Provide transportation to school to ensure access to curriculum and instruction and increase attendance rates/decrease tardiness especially for unduplicated students.	\$70,485.00	No
3.6	Administrative Leadership	3.6 Maintain .5 administration position to operate, evaluate and maintain a safe and secure environment.	\$46,992.00	No

Action #	Title	Description	Total Funds	Contributing
		This includes overseeing the upkeep and safety of the physical plant, evaluating and maintaining a professional staff and best practices for a positive environment for students and staff.		
3.7	Meal Program	Provide meals to lowincome students by supporting child nutrition program	\$29,737.00	Yes
3.8	Counseling Program	Provide social-/emotional counseling services to students	\$3,958.00	No

#### Goal Analysis [2021-22]

An analysis of how this goal was carried out in the previous year. A description of any substantive differences in planned actions and actual implementation of these actions.

No differences

An explanation of material differences between Budgeted Expenditures and Estimated Actual Expenditures and/or Planned Percentages of Improved Services and Estimated Actual Percentages of Improved Services.

No differences

An explanation of how effective the specific actions were in making progress toward the goal.

The District feels that they have provided a safe and secure environment for all staff and students

A description of any changes made to the planned goal, metrics, desired outcomes, or actions for the coming year that resulted from reflections on prior practice.

No changes

A report of the Total Estimated Actual Expenditures for last year's actions may be found in the Annual Update Table. A report of the Estimated Actual Percentages of Improved Services for last year's actions may be found in the Contributing Actions Annual Update Table.

## **Goals and Actions**

#### Goal

Goal #	Description
4	Improve parent and community involvement in such activities as volunteering in classrooms, attending school events and meetings, and contributing to school planning and decision making opportunities.

An explanation of why the LEA has developed this goal.

Due to the large rural geographic location of the district, family involvement at school has historically been limited. COVID restrictions further isolated many. The district recognizes the value of parent engagement in their children's education and will promote utilizing increased phone and tech-based methods of communication to improve participation.

#### **Measuring and Reporting Results**

Metric	Baseline	Year 1 Outcome	Year 2 Outcome	Year 3 Outcome	Desired Outcome for 2023–24
State Priority 3: Parent Involvement in decision making - Meeting minutes, sign-ins and attendance counts for meetings and survey response results.	Decision-making meetings and opportunities at school were limited by COVID19. No valid counts were available for 2020-21. Establish a baseline for 2021- 22.	Due to extended COVID limitations on in-person meetings, no decision-making meetings and opportunities to give input at school were offered.			50% of parents/guardians will attend school meetings related to planning or provide input on school decisions on local surveys
State Priority 3: Counts conducted by staff of all parents, including parents of unduplicated pupils and SWD, attending school events and	<ol> <li>65% of parents participated in school events (last collected in 2018-19)</li> <li>Unknown % for classroom volunteers</li> </ol>	1. No school events for families to attend were conducted in 2021-22 due to COVID, therefore 0% of all parents and parents of SWD participated.			<ol> <li>75% participating in events at school for parents</li> <li>75% volunteering</li> <li>% of parents of SWD and Unduplicated will match all students</li> </ol>

2022-23 Local Control Accountability Plan for Bridgeville Elementary School District

Metric	Baseline	Year 1 Outcome	Year 2 Outcome	Year 3 Outcome	Desired Outcome for 2023–24
volunteering in classrooms	Both outcomes will be disaggregated to include parents of SWD and unduplicated pupils in 2021-22.	2. No volunteers were on site during 2021-22 due to COVID restrictions.			
Parent participation in 1. Parent conferences and 2. IEP meeting attendance	<ol> <li>90% attended parent/teacher conferences</li> <li>1 parent failed to attend an IEP</li> </ol>	<ol> <li>1. 100% of parents who requested a P/T conference "attended" by phone. No on-site P/T conferences were held in 2021-22.</li> <li>2. 100% attending IEP mtgs</li> </ol>			1. 100% 2. 100%

#### Actions

Action #	Title	Description	Total Funds	Contributing
4.1	Home/school communication	4.1. Promote ongoing and open communication among stakeholders using mailings, phone and texts, school website and in-person meetings.	\$450.00	No
4.2	Parent participation	4.2. Administrator and staff will develop plans to increase participation of parent/guardians, including parents of students with disabilities and parents of unduplicated pupils, in school events and in classrooms. [Cost included in Admin salary in Goal 3, Action 6.]		No
4.3	Parent Input	Administrator will work with parents and staff to ensure that parent input on LCAP planning and progress reporting and other school priorities is collected and analyzed.		No

Action #	Title	Description	Total Funds	Contributing
		[Cost included in Admin salary in Goal 3, Action 6.]		
4.4	Secretarial support/Communicati on	4.4 Maintain employment of district/school secretary to assist in outreach programs and parent communication efforts.	\$38,773.00	No

#### Goal Analysis [2021-22]

An analysis of how this goal was carried out in the previous year. A description of any substantive differences in planned actions and actual implementation of these actions.

No differences

An explanation of material differences between Budgeted Expenditures and Estimated Actual Expenditures and/or Planned Percentages of Improved Services and Estimated Actual Percentages of Improved Services.

No differences

An explanation of how effective the specific actions were in making progress toward the goal.

Due to Covid-19 and the restrictions in place the District does not feel we made adequate progress toward the goal.

A description of any changes made to the planned goal, metrics, desired outcomes, or actions for the coming year that resulted from reflections on prior practice.

No changes

A report of the Total Estimated Actual Expenditures for last year's actions may be found in the Annual Update Table. A report of the Estimated Actual Percentages of Improved Services for last year's actions may be found in the Contributing Actions Annual Update Table. Table.

### **Goals and Actions**

#### Goal

Goal #	Description
5	Provide high- quality services and supports for students with disabilities including initial assessments and to meet all requirements for IEPs and offers of FAPE.

An explanation of why the LEA has developed this goal.

This is a maintenance goal. Special Education services have been successfully implemented and have met all student needs and compliance requirements as monitored by SELPA for the past four years.

#### **Measuring and Reporting Results**

Metric	Baseline	Year 1 Outcome	Year 2 Outcome	Year 3 Outcome	Desired Outcome for 2023–24
State Priority 7 (Programs for SWD) Required records for IEPs and offers of FAPE	100% of IEPS completed on schedule in compliance with SEIS. All required IEP services, offers of FAPE, initial and required triennial assessments completed.	100% of IEPS were completed on schedule in compliance with SEIS. All required IEP services, offers of FAPE, initial and required triennial assessments were completed.			Maintain 100%

#### Actions

Action #	Title	Description	Total Funds	Contributing
5.1	Special Education	Provide programs and services identified as needed for special education students. Complete all IEPS on schedule and maintain compliance in SEIS. Meet all required IEP services from offers of FAPE and complete all initial assessments and required triennial assessments.	\$80,751.00	No

Action #	Title	Description	Total Funds	Contributing

#### Goal Analysis [2021-22]

An analysis of how this goal was carried out in the previous year.

A description of any substantive differences in planned actions and actual implementation of these actions.

All services and actions were implemented as planned.

An explanation of material differences between Budgeted Expenditures and Estimated Actual Expenditures and/or Planned Percentages of Improved Services and Estimated Actual Percentages of Improved Services.

There were no material differences between budgeted and EA expenditures.

An explanation of how effective the specific actions were in making progress toward the goal.

All students receiving SPED services met goals determined in their IEPs.

A description of any changes made to the planned goal, metrics, desired outcomes, or actions for the coming year that resulted from reflections on prior practice.

No changes to the plan are projected for 2022-23.

A report of the Total Estimated Actual Expenditures for last year's actions may be found in the Annual Update Table. A report of the Estimated Actual Percentages of Improved Services for last year's actions may be found in the Contributing Actions Annual Update Table. Table.

#### Increased or Improved Services for Foster Youth, English Learners, and Low-Income Students [2022-23]

Projected LCFF Supplemental and/or Concentration Grants	Projected Additional LCFF Concentration Grant (15 percent)
83,630	7,983.46

#### Required Percentage to Increase or Improve Services for the LCAP Year

Projected Percentage to Increase or Improve Services for the Coming School Year		LCFF Carryover — Dollar	Total Percentage to Increase or Improve Services for the Coming School Year
22.07%	0.00%	\$0.00	22.07%

#### The Budgeted Expenditures for Actions identified as Contributing may be found in the Contributing Actions Table.

#### **Required Descriptions**

For each action being provided to an entire school, or across the entire school district or county office of education (COE), an explanation of (1) how the needs of foster youth, English learners, and low-income students were considered first, and (2) how these actions are effective in meeting the goals for these students.

Programs and actions which will increase or improve services for unduplicated students, which were identified as of greatest benefit to support the needs of these students by stakeholders and which will be delivered school-wide include:

1. Certificated staff to keep class sizes low and grade spans per teacher as small as possible to ensure more individualized learning practices (differentiated instruction, tutoring, etc.) are provided to support unduplicated pupils.

2. Providing counseling services to address the social/emotional needs of students

3. Providing all students in need with nutritious meals

4. Providing unduplicated pupils with increased support to better their home learning environment. Including but not limited to purchasing computers for student checkout for home use, materials and supplies needed to be successful in the home environment (textbooks, calculators, binders, paper, pens, pencils, highlighters, literature books, books on tape, etc.)

5. Planning and promoting events highlighting student successes including attendance, behavior and academic rewards and special recognition lunches.

6. Providing professional development support for teachers who work with students in poverty, foster youth, homeless youth, and students who have experienced trauma or neglect.

7. Offering a music program to increase access to VPA for students from low-income families

These actions have been selected as having the greatest potential for improving student outcomes in a small school based on past experience and research. The effectiveness of all of the above programs and services will be reviewed annually and reported in the LCAP Annual Update.

A description of how services for foster youth, English learners, and low-income students are being increased or improved by the percentage required.

The planned actions and services listed above represent increased and/or improved services for our unduplicated student populations. The quality of services will be improved by implementing those actions. In addition, BESD will focus on improving intervention programs and services currently provided to students during the school day, especially through the use of our school climate program. We will purchase additional materials and supplies to support students at home with their schoolwork (school supplies, etc.). Increased communication with, engagement of, and involvement by parents and guardians of our unduplicated students is a research-based effective strategy which is another key part of our plan.

The District currently has no Foster Youth or English learners, however, support for Foster Youth, should any enroll in BESD, will be provided through a contract with the regional liaison for Foster Youth.

A description of the plan for how the additional concentration grant add-on funding identified above will be used to increase the number of staff providing direct services to students at schools that have a high concentration (above 55 percent) of foster youth, English learners, and low-income students, as applicable.

NA

Staff-to-student ratios by type of school and concentration of unduplicated students	Schools with a student concentration of 55 percent or less	Schools with a student concentration of greater than 55 percent
Staff-to-student ratio of classified staff providing direct services to students		

	•	Schools with a student concentration of greater than 55 percent
Staff-to-student ratio of certificated staff providing direct services to students		

### 2022-23 Total Expenditures Table

Tot	als	LCFF Funds		<sup>r</sup> State nds	Local Funds	Federal Fun	nds	Total Funds	Total Personnel	Total Non- personnel	
Tot	als	\$467,974.00	\$69,0	65.00	\$5,769.00	\$121,216.0	00	\$664,024.00	\$472,937.00	\$191,087.00	
Goal	Action				nt Group(s)	LCFF Funds	Oth	er State Funds	Local Funds	Federal Funds	Total Funds
1	1.1	CSS Profess Development		All						\$10,000.00	\$10,000.00
1	1.2	Certificated S	staff	All		\$72,657.00		\$15,705.00		\$40,696.00	\$129,058.00
1	1.3	Instructional	Materials	All		\$4,440.00		\$2,009.00	\$5,169.00	\$21,414.00	\$33,032.00
1	1.4	Student Ever Enrichment	its and	All						\$500.00	\$500.00
1	1.5	PE and Athle	tics	All					\$500.00		\$500.00
1	1.6	Foster Youth Homeless	and	Foster Youth		\$500.00					\$500.00
1	1.7	Additional Re for Home Use		Foster Low Inc		\$540.00					\$540.00
1	1.8	Student Reco	gnition	All				\$225.00			\$225.00
1	1.9	PD for Social Emotional He		All							
1	1.10	Afterschool P	rogram	All				\$31,000.00			\$31,000.00
1	1.11	Increased ce staffing	rtificated	Foster Low Inc		\$65,417.00					\$65,417.00
1	1.12	Music progra	m	Foster Youth Low Income		\$12,348.00					\$12,348.00
2	2.1	PD in Techno	ology	All						\$13,565.00	\$13,565.00
2	2.2	Technology resources		All							

Goal	Action #	Action Title	Student Group(s)	LCFF Funds	Other State Funds	Local Funds	Federal Funds	Total Funds
2	2.3	Field trips and guest performers	Low Income	\$2,574.00				\$2,574.00
2	2.4	Digital Citizenship	All					
3	3.1	Safety Drills	All		\$250.00			\$250.00
3	3.2	Social/Emotional Health Programs	All	\$300.00			\$3,000.00	\$3,300.00
3	3.3	Attendance Incentives	All			\$100.00		\$100.00
3	3.4	Facilities Maintanence	All	\$72,728.00			\$17,241.00	\$89,969.00
3	3.5	Home/School Transportation	All	\$70,485.00				\$70,485.00
3	3.6	Administrative Leadership	All	\$46,992.00				\$46,992.00
3	3.7	Meal Program	Foster Youth Low Income	\$29,737.00				\$29,737.00
3	3.8	Counseling Program	All				\$3,958.00	\$3,958.00
4	4.1	Home/school communication	All	\$450.00				\$450.00
4	4.2	Parent participation	All					
4	4.3	Parent Input	All					
4	4.4	Secretarial support/Communicati on	All	\$38,773.00				\$38,773.00
5	5.1	Special Education	Students with Disabilities	\$50,033.00	\$19,876.00		\$10,842.00	\$80,751.00

### 2022-23 Contributing Actions Table

1. Projected LCFF Base Grant	2. Projected LCFF Supplemental and/or Concentration Grants	3. Projected Percentage to Increase or Improve Services for the Coming School Year (2 divided by 1)	LCFF Carryover — Percentage (Percentage from Prior Year)	Total Percentage to Increase or Improve Services for the Coming School Year (3 + Carryover %)	Contributing Expenditures (LCFF Funds)	5. Total Planned Percentage of Improved Services (%)	Planned Percentage to Increase or Improve Services for the Coming School Year (4 divided by 1, plus 5)	Totals by Type	Total LCFF Funds
378965	83,630	22.07%	0.00%	22.07%	\$111,116.00	0.00%	29.32 %	Total:	\$111,116.00
								LEA-wide Total:	\$110,616.00
								Limited Total:	\$500.00
								Schoolwide Total:	\$0.00

Goal	Action #	Action Title	Contributing to Increased or Improved Services?	Scope	Unduplicated Student Group(s)	Location	Planned Expenditures for Contributing Actions (LCFF Funds)	Planned Percentage of Improved Services (%)
1	1.6	Foster Youth and Homeless	Yes	Limited to Unduplicated Student Group(s)	Foster Youth		\$500.00	
1	1.7	Additional Resources for Home Use	Yes	LEA-wide	Foster Youth Low Income	All Schools	\$540.00	
1	1.11	Increased certificated staffing	Yes	LEA-wide	Foster Youth Low Income	All Schools	\$65,417.00	
1	1.12	Music program	Yes	LEA-wide	Foster Youth Low Income	All Schools	\$12,348.00	
2	2.3	Field trips and guest performers	Yes	LEA-wide	Low Income	All Schools	\$2,574.00	
3	3.7	Meal Program	Yes	LEA-wide	Foster Youth Low Income	All Schools	\$29,737.00	

### 2021-22 Annual Update Table

Totals	Last Year's Total Planned Expenditures (Total Funds)	Total Estimated Expenditures (Total Funds)
Totals	\$616,570.00	\$708,633.00

Last Year's Goal #	Last Year's Action #	Prior Action/Service Title	Contributed to Increased or Improved Services?	Last Year's Planned Expenditures (Total Funds)	Estimated Actual Expenditures (Input Total Funds)
1	1.1	CSS Professional Development	No	\$10,000.00	\$0.00
1	1.2	Certificated Staff	No	\$137,319.00	\$153,688.00
1	1.3	Instructional Materials	No	\$11,274.00	\$24,000.00
1	1.4	Student Events and Enrichment	No	\$500.00	\$500.00
1	1.5	PE and Athletics	No	\$500.00	\$100.00
1	1.6	Foster Youth and Homeless	Yes	\$500.00	\$500.00
1	1.7	Additional Resources for Home Use	Yes	\$540.00	\$200.00
1	1.8	Student Recognition	No	\$225.00	\$225.00
1	1.9	PD for Social Emotional Health	No		
1	1.10	Afterschool Program	No	\$31,000.00	\$31,000.00

2022-23 Local Control Accountability Plan for Bridgeville Elementary School District

Last Year's Goal #	Last Year's Action #	Prior Action/Service Title	Contributed to Increased or Improved Services?	Last Year's Planned Expenditures (Total Funds)	Estimated Actual Expenditures (Input Total Funds)
1	1.11	Increased certificated staffing	Yes	\$59,756.00	\$62,617.00
1	1.12	Music program	Yes	\$11,618.00	\$12,191.00
2	2.1	PD in Technology	No	\$12,592.00	\$16,012.00
2	2.2	Technology resources	No		
2	2.3	Field trips and guest performers	Yes	\$500.00	\$500.00
2	2.4	Digital Citizenship	No		
3	3.1	Safety Drills	No	\$2,500.00	\$2,500.00
3	3.2	Social/Emotional Health Programs	No	\$10,300.00	\$300.00
3	3.3	Attendance Incentives	No	\$100.00	\$100.00
3	3.4	Facilities Maintanence	No	\$54,416.00	\$90,000.00
3	3.5	Home/School Transportation	No	\$63,670.00	\$57,500.00
3	3.6	Administrative Leadership	No	\$46,992.00	\$107,150.00
3	3.7	Meal Program	Yes	\$24,018.00	\$24,018.00

2022-23 Local Control Accountability Plan for Bridgeville Elementary School District

Last Year's Goal #	Last Year's Action #	Prior Action/Service Title	Contributed to Increased or Improved Services?	Last Year's Planned Expenditures (Total Funds)	Estimated Actual Expenditures (Input Total Funds)
3	3.8	Counseling Program	No	\$20,000.00	\$0.00
4	4.1	Home/school communication	No	\$450.00	\$200.00
4	4.2	Parent participation	No		
4	4.3	Parent Input	No		
4	4.4	Secretarial support/Communication	No	\$35,706.00	\$37,231.00
5	5.1	Special Education	No	\$82,094.00	\$88,101.00

### 2021-22 Contributing Actions Annual Update Table

LC Supple and Concer Gra (Input Amo	imated FF emental d/or ntration ants Dollar Dollar bunt) 15.00	4. Total Planned Contributing Expenditures (LCFF Funds) \$96,932.00	Expenditu Contribu Actio (LCFF Fu	I Estimated ditures for tributing ctions F Funds) D,026.00 Difference Between Plar and Estimat Expenditures Contributir Actions (Subtract 7 fi 4)		nned ited is for ng from	nned Percentage of ted Improved s for Services (%) ng		8. Total Estimate Percentage of Improved Services (%) 0.00%	d Difference Between Planned and Estimated Percentage of Improved Services (Subtract 5 from 8) 0.00%	
Last Year's Goal #	Last Year's Action #	Prior Action/Ser	Co Service Title In		ributing to reased or ed Services?	Last Year's Planned Expenditures for Contributing Actions (LCFF Funds)		Ex	timated Actual cpenditures for Contributing Actions but LCFF Funds)	Planned Percentage of Improved Services	Estimated Actual Percentage of Improved Services (Input Percentage)
1	1.6	Foster Youth and H	lomeless	Yes		\$500.00			\$500.00		
1	1.7	Additional Resourc	es for Home		Yes		\$540.00		\$200.00		
1	1.11	Increased certificat	ed staffing		Yes	ç	\$59,756.00		\$62,617.00		
1	1.12	Music program			Yes	Ś	\$11,618.00		\$12,191.00		
2	2.3	Field trips and gues performers	est		Yes		\$500.00		\$500.00		
3	3.7	Meal Program			Yes	ç	\$24,018.00		\$24,018.00		

### 2021-22 LCFF Carryover Table

9. Estimated Actual LCFF Base Grant (Input Dollar Amount)	6. Estimated Actual LCFF Supplemental and/or Concentration Grants	LCFF Carryover — Percentage (Percentage from Prior Year)	10. Total Percentage to Increase or Improve Services for the Current School Year (6 divided by 9 + Carryover %)	7. Total Estimated Actual Expenditures for Contributing Actions (LCFF Funds)	8. Total Estimated Actual Percentage of Improved Services (%)	11. Estimated Actual Percentage of Increased or Improved Services (7 divided by 9, plus 8)	12. LCFF Carryover — Dollar Amount (Subtract 11 from 10 and multiply by 9)	13. LCFF Carryover — Percentage (12 divided by 9)
\$356,095.00	\$86,615.00	0.00%	24.32%	\$100,026.00	0.00%	28.09%	\$0.00	0.00%

# Instructions

Plan Summary

Engaging Educational Partners

Goals and Actions

Increased or Improved Services for Foster Youth, English Learners, and Low-Income Students

For additional questions or technical assistance related to the completion of the Local Control and Accountability Plan (LCAP) template, please contact the local county office of education (COE), or the California Department of Education's (CDE's) Local Agency Systems Support Office, by phone at 916-319-0809 or by email at <u>lcff@cde.ca.gov</u>.

# **Introduction and Instructions**

The Local Control Funding Formula (LCFF) requires local educational agencies (LEAs) to engage their local educational partners in an annual planning process to evaluate their progress within eight state priority areas encompassing all statutory metrics (COEs have 10 state priorities). LEAs document the results of this planning process in the LCAP using the template adopted by the State Board of Education.

The LCAP development process serves three distinct, but related functions:

- **Comprehensive Strategic Planning:** The process of developing and annually updating the LCAP supports comprehensive strategic planning (California *Education Code* [*EC*] Section 52064[e][1]). Strategic planning that is comprehensive connects budgetary decisions to teaching and learning performance data. LEAs should continually evaluate the hard choices they make about the use of limited resources to meet student and community needs to ensure opportunities and outcomes are improved for all students.
- Meaningful Engagement of Educational Partners: The LCAP development process should result in an LCAP that reflects decisions made through meaningful engagement (*EC* Section 52064[e][1]). Local educational partners possess valuable perspectives and insights about an LEA's programs and services. Effective strategic planning will incorporate these perspectives and insights in order to identify potential goals and actions to be included in the LCAP.
- Accountability and Compliance: The LCAP serves an important accountability function because aspects of the LCAP template require LEAs to show that they have complied with various requirements specified in the LCFF statutes and regulations, most notably:
  - Demonstrating that LEAs are increasing or improving services for foster youth, English learners, and low-income students in proportion to the amount of additional funding those students generate under LCFF (*EC* Section 52064[b][4-6]).
  - Establishing goals, supported by actions and related expenditures, that address the statutory priority areas and statutory metrics (*EC* sections 52064[b][1] and [2]).
  - Annually reviewing and updating the LCAP to reflect progress toward the goals (*EC* Section 52064[b][7]).

The LCAP template, like each LEA's final adopted LCAP, is a document, not a process. LEAs must use the template to memorialize the outcome of their LCAP development process, which should: (a) reflect comprehensive strategic planning (b) through meaningful engagement with educational partners that (c) meets legal requirements, as reflected in the final adopted LCAP. The sections included within the LCAP template do not and cannot reflect the full development process, just as the LCAP template itself is not intended as a tool for engaging educational partners.

If a county superintendent of schools has jurisdiction over a single school district, the county board of education and the governing board of the school district may adopt and file for review and approval a single LCAP consistent with the requirements in *EC* sections 52060, 52062, 52066, 52068, and 52070. The LCAP must clearly articulate to which entity's budget (school district or county superintendent of schools) all budgeted and actual expenditures are aligned.

The revised LCAP template for the 2021–22, 2022–23, and 2023–24 school years reflects statutory changes made through Assembly Bill 1840 (Committee on Budget), Chapter 243, Statutes of 2018. These statutory changes enhance transparency regarding expenditures on actions included in the LCAP, including actions that contribute to meeting the requirement to increase or improve services for foster youth, English learners, and low-income students, and to streamline the information presented within the LCAP to make adopted LCAPs more accessible for educational partners and the public.

At its most basic, the adopted LCAP should attempt to distill not just what the LEA is doing for students in transitional kindergarten through grade twelve (TK–12), but also allow educational partners to understand why, and whether those strategies are leading to improved opportunities and outcomes for students. LEAs are strongly encouraged to use language and a level of detail in their adopted LCAPs intended to be meaningful and accessible for the LEA's diverse educational partners and the broader public.

In developing and finalizing the LCAP for adoption, LEAs are encouraged to keep the following overarching frame at the forefront of the strategic planning and educational partner engagement functions:

Given present performance across the state priorities and on indicators in the California School Dashboard (Dashboard), how is the LEA using its budgetary resources to respond to TK–12 student and community needs, and address any performance gaps, including by meeting its obligation to increase or improve services for foster youth, English learners, and low-income students?

LEAs are encouraged to focus on a set of metrics and actions that the LEA believes, based on input gathered from educational partners, research, and experience, will have the biggest impact on behalf of its TK–12 students.

These instructions address the requirements for each section of the LCAP, but may include information about effective practices when developing the LCAP and completing the LCAP itself. Additionally, information is included at the beginning of each section emphasizing the purpose that each section serves.

# Plan Summary Purpose

2022-23 Local Control Accountability Plan for Bridgeville Elementary School District

A well-developed Plan Summary section provides a meaningful context for the LCAP. This section provides information about an LEA's community as well as relevant information about student needs and performance. In order to provide a meaningful context for the rest of the LCAP, the content of this section should be clearly and meaningfully related to the content included in the subsequent sections of the LCAP.

### **Requirements and Instructions**

*General Information* – Briefly describe the LEA, its schools, and its students in grades TK–12, as applicable to the LEA. For example, information about an LEA in terms of geography, enrollment, or employment, the number and size of specific schools, recent community challenges, and other such information as an LEA wishes to include can enable a reader to more fully understand an LEA's LCAP.

**Reflections:** Successes – Based on a review of performance on the state indicators and local performance indicators included in the Dashboard, progress toward LCAP goals, local self-assessment tools, input from educational partners, and any other information, what progress is the LEA most proud of and how does the LEA plan to maintain or build upon that success? This may include identifying specific examples of how past increases or improvements in services for foster youth, English learners, and low-income students have led to improved performance for these students.

**Reflections:** Identified Need – Referring to the Dashboard, identify: (a) any state indicator for which overall performance was in the "Red" or "Orange" performance category or any local indicator where the LEA received a "Not Met" or "Not Met for Two or More Years" rating AND (b) any state indicator for which performance for any student group was two or more performance levels below the "all student" performance. What steps is the LEA planning to take to address these areas of low performance and performance gaps? An LEA that is required to include a goal to address one or more consistently low-performing student groups or low-performing schools must identify that it is required to include this goal and must also identify the applicable student group(s) and/or school(s). Other needs may be identified using locally collected data including data collected to inform the self-reflection tools and reporting local indicators on the Dashboard.

LCAP Highlights - Identify and briefly summarize the key features of this year's LCAP.

*Comprehensive Support and Improvement* – An LEA with a school or schools identified for comprehensive support and improvement (CSI) under the Every Student Succeeds Act must respond to the following prompts:

- Schools Identified: Identify the schools within the LEA that have been identified for CSI.
- Support for Identified Schools: Describe how the LEA has or will support the identified schools in developing CSI plans that included a school-level needs assessment, evidence-based interventions, and the identification of any resource inequities to be addressed through the implementation of the CSI plan.
- Monitoring and Evaluating Effectiveness: Describe how the LEA will monitor and evaluate the implementation and effectiveness of the CSI plan to support student and school improvement.

# **Engaging Educational Partners**

### Purpose

Significant and purposeful engagement of parents, students, educators, and other educational partners, including those representing the student groups identified by LCFF, is critical to the development of the LCAP and the budget process. Consistent with statute, such engagement should support comprehensive strategic planning, accountability, and improvement across the state priorities and locally identified priorities (*EC* Section 52064[e][1]). Engagement of educational partners is an ongoing, annual process.

This section is designed to reflect how the engagement of educational partners influenced the decisions reflected in the adopted LCAP. The goal is to allow educational partners that participated in the LCAP development process and the broader public understand how the LEA engaged educational partners and the impact of that engagement. LEAs are encouraged to keep this goal in the forefront when completing this section.

Statute and regulations specify the educational partners that school districts and COEs must consult when developing the LCAP: teachers, principals, administrators, other school personnel, local bargaining units of the LEA, parents, and students. Before adopting the LCAP, school districts and COEs must share it with the Parent Advisory Committee and, if applicable, to its English Learner Parent Advisory Committee. The superintendent is required by statute to respond in writing to the comments received from these committees. School districts and COEs must also consult with the special education local plan area administrator(s) when developing the LCAP.

Statute requires charter schools to consult with teachers, principals, administrators, other school personnel, parents, and students in developing the LCAP. The LCAP should also be shared with, and LEAs should request input from, schoolsite-level advisory groups, as applicable (e.g., schoolsite councils, English Learner Advisory Councils, student advisory groups, etc.), to facilitate alignment between schoolsite and district-level goals and actions.

Information and resources that support effective engagement, define student consultation, and provide the requirements for advisory group composition, can be found under Resources on the following web page of the CDE's website: <u>https://www.cde.ca.gov/re/lc/</u>.

### **Requirements and Instructions**

Below is an excerpt from the 2018–19 *Guide for Annual Audits of K–12 Local Education Agencies and State Compliance Reporting*, which is provided to highlight the legal requirements for engagement of educational partners in the LCAP development process:

### Local Control and Accountability Plan:

For county offices of education and school districts only, verify the LEA:

- a) Presented the local control and accountability plan to the parent advisory committee in accordance with Education Code section 52062(a)(1) or 52068(a)(1), as appropriate.
- b) If applicable, presented the local control and accountability plan to the English learner parent advisory committee, in accordance with Education Code section 52062(a)(2) or 52068(a)(2), as appropriate.

- c) Notified members of the public of the opportunity to submit comments regarding specific actions and expenditures proposed to be included in the local control and accountability plan in accordance with Education Code section 52062(a)(3) or 52068(a)(3), as appropriate.
- d) Held at least one public hearing in accordance with Education Code section 52062(b)(1) or 52068(b)(1), as appropriate.
- e) Adopted the local control and accountability plan in a public meeting in accordance with Education Code section 52062(b)(2) or 52068(b)(2), as appropriate.

**Prompt 1**: "A summary of the process used to engage educational partners and how this engagement was considered before finalizing the LCAP."

Describe the engagement process used by the LEA to involve educational partners in the development of the LCAP, including, at a minimum, describing how the LEA met its obligation to consult with all statutorily required educational partners as applicable to the type of LEA. A sufficient response to this prompt must include general information about the timeline of the process and meetings or other engagement strategies with educational partners. A response may also include information about an LEA's philosophical approach to engaging its educational partners.

Prompt 2: "A summary of the feedback provided by specific educational partners."

Describe and summarize the feedback provided by specific educational partners. A sufficient response to this prompt will indicate ideas, trends, or inputs that emerged from an analysis of the feedback received from educational partners.

Prompt 3: "A description of the aspects of the LCAP that were influenced by specific input from educational partners."

A sufficient response to this prompt will provide educational partners and the public with clear, specific information about how the engagement process influenced the development of the LCAP. The response must describe aspects of the LCAP that were influenced by or developed in response to the educational partner feedback described in response to Prompt 2. This may include a description of how the LEA prioritized requests of educational partners within the context of the budgetary resources available or otherwise prioritized areas of focus within the LCAP. For the purposes of this prompt, "aspects" of an LCAP that may have been influenced by educational partner input can include, but are not necessarily limited to:

- Inclusion of a goal or decision to pursue a Focus Goal (as described below)
- Inclusion of metrics other than the statutorily required metrics
- Determination of the desired outcome on one or more metrics
- Inclusion of performance by one or more student groups in the Measuring and Reporting Results subsection
- Inclusion of action(s) or a group of actions
- Elimination of action(s) or group of actions
- Changes to the level of proposed expenditures for one or more actions

- Inclusion of action(s) as contributing to increased or improved services for unduplicated services
- Determination of effectiveness of the specific actions to achieve the goal
- Determination of material differences in expenditures
- Determination of changes made to a goal for the ensuing LCAP year based on the annual update process
- Determination of challenges or successes in the implementation of actions

# **Goals and Actions**

### Purpose

Well-developed goals will clearly communicate to educational partners what the LEA plans to accomplish, what the LEA plans to do in order to accomplish the goal, and how the LEA will know when it has accomplished the goal. A goal statement, associated metrics and expected outcomes, and the actions included in the goal should be in alignment. The explanation for why the LEA included a goal is an opportunity for LEAs to clearly communicate to educational partners and the public why, among the various strengths and areas for improvement highlighted by performance data and strategies and actions that could be pursued, the LEA decided to pursue this goal, and the related metrics, expected outcomes, actions, and expenditures.

A well-developed goal can be focused on the performance relative to a metric or metrics for all students, a specific student group(s), narrowing performance gaps, or implementing programs or strategies expected to impact outcomes. LEAs should assess the performance of their student groups when developing goals and the related actions to achieve such goals.

## **Requirements and Instructions**

LEAs should prioritize the goals, specific actions, and related expenditures included within the LCAP within one or more state priorities. LEAs should consider performance on the state and local indicators, including their locally collected and reported data for the local indicators that are included in the Dashboard in determining whether and how to prioritize its goals within the LCAP.

In order to support prioritization of goals, the LCAP template provides LEAs with the option of developing three different kinds of goals:

- Focus Goal: A Focus Goal is relatively more concentrated in scope and may focus on a fewer number of metrics to measure improvement. A Focus Goal statement will be time bound and make clear how the goal is to be measured.
- Broad Goal: A Broad Goal is relatively less concentrated in its scope and may focus on improving performance across a wide range of metrics.
- Maintenance of Progress Goal: A Maintenance of Progress Goal includes actions that may be ongoing without significant changes and allows an LEA to track performance on any metrics not addressed in the other goals of the LCAP.

At a minimum, the LCAP must address all LCFF priorities and associated metrics.

### Focus Goal(s)

**Goal Description:** The description provided for a Focus Goal must be specific, measurable, and time bound. An LEA develops a Focus Goal to address areas of need that may require or benefit from a more specific and data intensive approach. The Focus Goal can explicitly reference the metric(s) by which achievement of the goal will be measured and the time frame according to which the LEA expects to achieve the goal.

**Explanation of why the LEA has developed this goal:** Explain why the LEA has chosen to prioritize this goal. An explanation must be based on Dashboard data or other locally collected data. LEAs must describe how the LEA identified this goal for focused attention, including relevant consultation with educational partners. LEAs are encouraged to promote transparency and understanding around the decision to pursue a focus goal.

#### **Broad Goal**

**Goal Description:** Describe what the LEA plans to achieve through the actions included in the goal. The description of a broad goal will be clearly aligned with the expected measurable outcomes included for the goal. The goal description organizes the actions and expected outcomes in a cohesive and consistent manner. A goal description is specific enough to be measurable in either quantitative or qualitative terms. A broad goal is not as specific as a focus goal. While it is specific enough to be measurable, there are many different metrics for measuring progress toward the goal.

**Explanation of why the LEA has developed this goal:** Explain why the LEA developed this goal and how the actions and metrics grouped together will help achieve the goal.

#### Maintenance of Progress Goal

**Goal Description:** Describe how the LEA intends to maintain the progress made in the LCFF State Priorities not addressed by the other goals in the LCAP. Use this type of goal to address the state priorities and applicable metrics not addressed within the other goals in the LCAP. The state priorities and metrics to be addressed in this section are those for which the LEA, in consultation with educational partners, has determined to maintain actions and monitor progress while focusing implementation efforts on the actions covered by other goals in the LCAP.

Explanation of why the LEA has developed this goal: Explain how the actions will sustain the progress exemplified by the related metrics.

#### **Required Goals**

In general, LEAs have flexibility in determining what goals to include in the LCAP and what those goals will address; however, beginning with the development of the 2022–23 LCAP, LEAs that meet certain criteria are required to include a specific goal in their LCAP.

**Consistently low-performing student group(s) criteria:** An LEA is eligible for Differentiated Assistance for three or more consecutive years based on the performance of the same student group or groups in the Dashboard. A list of the LEAs required to include a goal in the LCAP based on student group performance, and the student group(s) that lead to identification, may be found on the CDE's Local Control Funding Formula web page at <a href="https://www.cde.ca.gov/fg/aa/lc/">https://www.cde.ca.gov/fg/aa/lc/</a>.

Consistently low-performing student group(s) goal requirement: An LEA meeting the consistently low-performing student group(s) criteria must include a goal in its LCAP focused on improving the performance of the student group or groups that led to the LEA's eligibility for Differentiated 2022-23 Local Control Accountability Plan for Bridgeville Elementary School District
 Page 51 of 66

Assistance. This goal must include metrics, outcomes, actions, and expenditures specific to addressing the needs of, and improving outcomes for, this student group or groups. An LEA required to address multiple student groups is not required to have a goal to address each student group; however, each student group must be specifically addressed in the goal. This requirement may not be met by combining this required goal with another goal.

- **Goal Description:** Describe the outcomes the LEA plans to achieve to address the needs of, and improve outcomes for, the student group or groups that led to the LEA's eligibility for Differentiated Assistance.
- Explanation of why the LEA has developed this goal: Explain why the LEA is required to develop this goal, including identifying the student group(s) that lead to the LEA being required to develop this goal, how the actions and associated metrics included in this goal differ from previous efforts to improve outcomes for the student group(s), and why the LEA believes the actions, metrics, and expenditures included in this goal will help achieve the outcomes identified in the goal description.

Low-performing school(s) criteria: The following criteria only applies to a school district or COE with two or more schools; it does not apply to a single-school district. A school district or COE has one or more schools that, for two consecutive years, received the two lowest performance levels on all but one of the state indicators for which the school(s) receive performance levels in the Dashboard and the performance of the "All Students" student group for the LEA is at least one performance level higher in all of those indicators. A list of the LEAs required to include a goal in the LCAP based on school performance, and the school(s) that lead to identification, may be found on the CDE's Local Control Funding Formula web page at <a href="https://www.cde.ca.gov/fg/aa/lc/">https://www.cde.ca.gov/fg/aa/lc/</a>.

- Low-performing school(s) goal requirement: A school district or COE meeting the low-performing school(s) criteria must include a goal in its LCAP focusing on addressing the disparities in performance between the school(s) and the LEA as a whole. This goal must include metrics, outcomes, actions, and expenditures specific to addressing the needs of, and improving outcomes for, the students enrolled at the low-performing school or schools. An LEA required to address multiple schools is not required to have a goal to address each school; however, each school must be specifically addressed in the goal. This requirement may not be met by combining this goal with another goal.
- **Goal Description:** Describe what outcomes the LEA plans to achieve to address the disparities in performance between the students enrolled at the low-performing school(s) and the students enrolled at the LEA as a whole.
- Explanation of why the LEA has developed this goal: Explain why the LEA is required to develop this goal, including identifying the schools(s) that lead to the LEA being required to develop this goal; how the actions and associated metrics included in this goal differ from previous efforts to improve outcomes for the school(s); and why the LEA believes the actions, metrics, and expenditures included in this goal will help achieve the outcomes for students enrolled at the low-performing school or schools identified in the goal description.

#### Measuring and Reporting Results:

For each LCAP year, identify the metric(s) that the LEA will use to track progress toward the expected outcomes. LEAs are encouraged to identify metrics for specific student groups, as appropriate, including expected outcomes that would reflect narrowing of any existing performance gaps.

Include in the baseline column the most recent data associated with this metric available at the time of adoption of the LCAP for the first year of the three-year plan. LEAs may use data as reported on the 2019 Dashboard for the baseline of a metric only if that data represents the most recent available (e.g., high school graduation rate).

Using the most recent data available may involve reviewing data the LEA is preparing for submission to the California Longitudinal Pupil Achievement Data System (CALPADS) or data that the LEA has recently submitted to CALPADS. Because final 2020–21 outcomes on some metrics may not be computable at the time the 2021–24 LCAP is adopted (e.g., graduation rate, suspension rate), the most recent data available may include a point in time calculation taken each year on the same date for comparability purposes.

The baseline data shall remain unchanged throughout the three-year LCAP.

Complete the table as follows:

- Metric: Indicate how progress is being measured using a metric.
- **Baseline**: Enter the baseline when completing the LCAP for 2021–22. As described above, the baseline is the most recent data associated with a metric. Indicate the school year to which the data applies, consistent with the instructions above.
- Year 1 Outcome: When completing the LCAP for 2022–23, enter the most recent data available. Indicate the school year to which the data applies, consistent with the instructions above.
- Year 2 Outcome: When completing the LCAP for 2023–24, enter the most recent data available. Indicate the school year to which the data applies, consistent with the instructions above.
- Year 3 Outcome: When completing the LCAP for 2024–25, enter the most recent data available. Indicate the school year to which the data applies, consistent with the instructions above. The 2024–25 LCAP will be the first year in the next three-year cycle. Completing this column will be part of the Annual Update for that year.
- **Desired Outcome for 2023–24**: When completing the first year of the LCAP, enter the desired outcome for the relevant metric the LEA expects to achieve by the end of the 2023–24 LCAP year.

Timeline for completing the "Measuring and Reporting Results" part of the Goal.

Metric	Baseline	Year 1 Outcome	Year 2 Outcome	Year 3 Outcome	Desired Outcome for Year 3 (2023–24)
Enter information in this box when completing the LCAP for <b>2021–</b> <b>22</b> .	Enter information in this box when completing the LCAP for <b>2021–</b> <b>22</b> .	Enter information in this box when completing the LCAP for <b>2022–</b> <b>23</b> . Leave blank until then.	Enter information in this box when completing the LCAP for <b>2023–</b> <b>24</b> . Leave blank until then.	Enter information in this box when completing the LCAP for <b>2024–</b> <b>25</b> . Leave blank until then.	Enter information in this box when completing the LCAP for <b>2021–</b> <b>22</b> or when adding a new metric.

The metrics may be quantitative or qualitative; but at minimum, an LEA's LCAP must include goals that are measured using all of the applicable metrics for the related state priorities, in each LCAP year as applicable to the type of LEA. To the extent a state priority does not specify one or more metrics (e.g., implementation of state academic content and performance standards), the LEA must identify a metric to use within the LCAP. For these state priorities, LEAs are encouraged to use metrics based on or reported through the relevant self-reflection tool for local indicators within the Dashboard.

**Actions**: Enter the action number. Provide a short title for the action. This title will also appear in the action tables. Provide a description of the action. Enter the total amount of expenditures associated with this action. Budgeted expenditures from specific fund sources will be provided in the summary tables. Indicate whether the action contributes to meeting the increase or improved services requirement as described in the Increased or Improved Services section using a "Y" for Yes or an "N" for No. (**Note:** for each such action offered on an LEA-wide or schoolwide basis, the LEA will need to provide additional information in the Increased or Improved Summary Section to address the requirements in *California Code of Regulations*, Title 5 [5 *CCR*] Section 15496(b) in the Increased or Improved Services Section of the LCAP).

Actions for English Learners: School districts, COEs, and charter schools that have a numerically significant English learner student subgroup must include specific actions in the LCAP related to, at a minimum, the language acquisition programs, as defined in *EC* Section 306, provided to students and professional development activities specific to English learners.

*Actions for Foster Youth*: School districts, COEs, and charter schools that have a numerically significant Foster Youth student subgroup are encouraged to include specific actions in the LCAP designed to meet needs specific to Foster Youth students.

### Goal Analysis:

Enter the LCAP Year.

Using actual annual measurable outcome data, including data from the Dashboard, analyze whether the planned actions were effective in achieving the goal. Respond to the prompts as instructed.

- Describe the overall implementation of the actions to achieve the articulated goal. Include a discussion of relevant challenges and successes experienced with the implementation process. This must include any instance where the LEA did not implement a planned action or implemented a planned action in a manner that differs substantively from how it was described in the adopted LCAP.
- Explain material differences between Budgeted Expenditures and Estimated Actual Expenditures and between the Planned Percentages of Improved Services and Estimated Actual Percentages of Improved Services, as applicable. Minor variances in expenditures or percentages do not need to be addressed, and a dollar-for-dollar accounting is not required.
- Describe the effectiveness of the specific actions to achieve the articulated goal as measured by the LEA. In some cases, not all actions in a goal will be intended to improve performance on all of the metrics associated with the goal. When responding to this prompt, LEAs may assess the effectiveness of a single action or group of actions within the goal in the context of performance on a single metric or group of specific metrics within the goal that are applicable to the action(s). Grouping actions with metrics will allow for more robust analysis of whether the strategy the LEA is using to impact a specified set of metrics is working and increase transparency for educational partners. LEAs are encouraged to use such an approach when goals include multiple actions and metrics that are not closely associated.
- Describe any changes made to this goal, expected outcomes, metrics, or actions to achieve this goal as a result of this analysis and analysis of the data provided in the Dashboard or other local data, as applicable.

# Increased or Improved Services for Foster Youth, English Learners, and Low-Income Students

# Purpose

A well-written Increased or Improved Services section provides educational partners with a comprehensive description, within a single dedicated section, of how an LEA plans to increase or improve services for its unduplicated students in grades TK–12 as compared to all students in grades TK–12, as applicable, and how LEA-wide or schoolwide actions identified for this purpose meet regulatory requirements. Descriptions provided should include sufficient detail yet be sufficiently succinct to promote a broader understanding of educational partners to facilitate their ability to provide input. An LEA's description in this section must align with the actions included in the Goals and Actions section as contributing.

## **Requirements and Instructions**

**Projected LCFF Supplemental and/or Concentration Grants**: Specify the amount of LCFF supplemental and concentration grant funds the LEA estimates it will receive in the coming year based on the number and concentration of low income, foster youth, and English learner students.

**Projected Additional LCFF Concentration Grant (15 percent):** Specify the amount of additional LCFF concentration grant add-on funding, as described in *EC* Section 42238.02, that the LEA estimates it will receive in the coming year.

*Projected Percentage to Increase or Improve Services for the Coming School Year*: Specify the estimated percentage by which services for unduplicated pupils must be increased or improved as compared to the services provided to all students in the LCAP year as calculated pursuant to 5 CCR Section 15496(a)(7).

*LCFF Carryover — Percentage:* Specify the LCFF Carryover — Percentage identified in the LCFF Carryover Table. If a carryover percentage is not identified in the LCFF Carryover Table, specify a percentage of zero (0.00%).

*LCFF Carryover* — *Dollar:* Specify the LCFF Carryover — Dollar amount identified in the LCFF Carryover Table. If a carryover amount is not identified in the LCFF Carryover Table, specify an amount of zero (\$0).

**Total Percentage to Increase or Improve Services for the Coming School Year:** Add the Projected Percentage to Increase or Improve Services for the Coming School Year and the Proportional LCFF Required Carryover Percentage and specify the percentage. This is the LEAs percentage by which services for unduplicated pupils must be increased or improved as compared to the services provided to all students in the LCAP year, as calculated pursuant to 5 CCR Section 15496(a)(7).

#### **Required Descriptions:**

For each action being provided to an entire school, or across the entire school district or COE, an explanation of (1) how the needs of foster youth, English learners, and low-income students were considered first, and (2) how these actions are effective in meeting the goals for these students.

For each action included in the Goals and Actions section as contributing to the increased or improved services requirement for unduplicated pupils and provided on an LEA-wide or schoolwide basis, the LEA must include an explanation consistent with 5 *CCR* Section 15496(b). For any such actions continued into the 2021–24 LCAP from the 2017–2020 LCAP, the LEA must determine whether or not the action was effective as expected, and this determination must reflect evidence of outcome data or actual implementation to date.

**Principally Directed and Effective:** An LEA demonstrates how an action is principally directed towards and effective in meeting the LEA's goals for unduplicated students when the LEA explains how:

- It considers the needs, conditions, or circumstances of its unduplicated pupils;
- The action, or aspect(s) of the action (including, for example, its design, content, methods, or location), is based on these considerations; and
- The action is intended to help achieve an expected measurable outcome of the associated goal.

As such, the response provided in this section may rely on a needs assessment of unduplicated students.

2022-23 Local Control Accountability Plan for Bridgeville Elementary School District

Conclusory statements that a service will help achieve an expected outcome for the goal, without an explicit connection or further explanation as to how, are not sufficient. Further, simply stating that an LEA has a high enrollment percentage of a specific student group or groups does not meet the increase or improve services standard because enrolling students is not the same as serving students.

For example, if an LEA determines that low-income students have a significantly lower attendance rate than the attendance rate for all students, it might justify LEA-wide or schoolwide actions to address this area of need in the following way:

After assessing the needs, conditions, and circumstances of our low-income students, we learned that the attendance rate of our low-income students is 7 percent lower than the attendance rate for all students. (Needs, Conditions, Circumstances [Principally Directed])

In order to address this condition of our low-income students, we will develop and implement a new attendance program that is designed to address some of the major causes of absenteeism, including lack of reliable transportation and food, as well as a school climate that does not emphasize the importance of attendance. Goal N, Actions X, Y, and Z provide additional transportation and nutritional resources as well as a districtwide educational campaign on the benefits of high attendance rates. (Contributing Action[s])

These actions are being provided on an LEA-wide basis and we expect/hope that all students with less than a 100 percent attendance rate will benefit. However, because of the significantly lower attendance rate of low-income students, and because the actions meet needs most associated with the chronic stresses and experiences of a socio-economically disadvantaged status, we expect that the attendance rate for our low-income students will increase significantly more than the average attendance rate of all other students. (Measurable Outcomes [Effective In])

**COEs and Charter Schools**: Describe how actions included as contributing to meeting the increased or improved services requirement on an LEA-wide basis are principally directed to and effective in meeting its goals for unduplicated pupils in the state and any local priorities as described above. In the case of COEs and charter schools, schoolwide and LEA-wide are considered to be synonymous.

### For School Districts Only:

### Actions Provided on an LEA-Wide Basis:

**Unduplicated Percentage > 55 percent:** For school districts with an unduplicated pupil percentage of 55 percent or more, describe how these actions are principally directed to and effective in meeting its goals for unduplicated pupils in the state and any local priorities as described above.

**Unduplicated Percentage < 55 percent:** For school districts with an unduplicated pupil percentage of less than 55 percent, describe how these actions are principally directed to and effective in meeting its goals for unduplicated pupils in the state and any local priorities. Also describe how the actions **are the most effective use of the funds** to meet these goals for its unduplicated pupils. Provide the basis for this determination, including any alternatives considered, supporting research, experience, or educational theory.

### Actions Provided on a Schoolwide Basis:

2022-23 Local Control Accountability Plan for Bridgeville Elementary School District

School Districts must identify in the description those actions being funded and provided on a schoolwide basis, and include the required description supporting the use of the funds on a schoolwide basis.

For schools with 40 percent or more enrollment of unduplicated pupils: Describe how these actions are principally directed to and effective in meeting its goals for its unduplicated pupils in the state and any local priorities.

For school districts expending funds on a schoolwide basis at a school with less than 40 percent enrollment of unduplicated pupils: Describe how these actions are principally directed to and how the actions are the most effective use of the funds to meet its goals for foster youth, English learners, and low-income students in the state and any local priorities.

# A description of how services for foster youth, English learners, and low-income students are being increased or improved by the percentage required.

Consistent with the requirements of 5 *CCR* Section 15496, describe how services provided for unduplicated pupils are increased or improved by at least the percentage calculated as compared to the services provided for all students in the LCAP year. To improve services means to grow services in quality and to increase services means to grow services in quantity. Services are increased or improved by those actions in the LCAP that are included in the Goals and Actions section as contributing to the increased or improved services requirement, whether they are provided on an LEA-wide or schoolwide basis or provided on a limited basis to unduplicated students. A limited action is an action that only serves foster youth, English learners, and/or low-income students. This description must address how these action(s) are expected to result in the required proportional increase or improvement in services for unduplicated pupils as compared to the services the LEA provides to all students for the relevant LCAP year.

For any action contributing to meeting the increased or improved services requirement that is associated with a Planned Percentage of Improved Services in the Contributing Summary Table rather than an expenditure of LCFF funds, describe the methodology that was used to determine the contribution of the action towards the proportional percentage. See the instructions for determining the Planned Percentage of Improved Services for information on calculating the Percentage of Improved Services.

# A description of the plan for how the additional concentration grant add-on funding identified above will be used to increase the number of staff providing direct services to students at schools that have a high concentration (above 55 percent) of foster youth, English learners, and low-income students, as applicable.

An LEA that receives the additional concentration grant add-on described in *EC* Section 42238.02 is required to demonstrate how it is using these funds to increase the number of staff who provide direct services to students at schools with an enrollment of unduplicated students that is greater than 55 percent as compared to the number of staff who provide direct services to students at schools with an enrollment of unduplicated students that is equal to or less than 55 percent. The staff who provide direct services to students must be certificated staff and/or classified staff employed by the LEA; classified staff includes custodial staff.

Provide the following descriptions, as applicable to the LEA:

An LEA that does not receive a concentration grant or the concentration grant add-on must indicate that a response to this prompt is not applicable.

Identify the goal and action numbers of the actions in the LCAP that the LEA is implementing to meet the requirement to increase the number of staff who provide direct services to students at schools with an enrollment of unduplicated students that is greater than 55 percent.

An LEA that does not have comparison schools from which to describe how it is using the concentration grant add-on funds, such as an LEA that only has schools with an enrollment of unduplicated students that is greater than 55 percent, must describe how it is using the funds to increase the number of credentialed staff, classified staff, or both, including custodial staff, who provide direct services to students at selected schools and the criteria used to determine which schools require additional staffing support.

In the event that an additional concentration grant add-on is not sufficient to increase staff providing direct services to students at a school with an enrollment of unduplicated students that is greater than 55 percent, the LEA must describe how it is using the funds to retain staff providing direct services to students at a school with an enrollment of unduplicated students that is greater than 55 percent.

Complete the table as follows:

- Provide the staff-to-student ratio of classified staff providing direct services to students with a concentration of unduplicated students that is 55 percent or less and the staff-to-student ratio of classified staff providing direct services to students at schools with a concentration of unduplicated students that is greater than 55 percent, as applicable to the LEA. The LEA may group its schools by grade span (Elementary, Middle/Junior High, and High Schools), as applicable to the LEA. The staff-to-student ratio must be based on the number of full time equivalent (FTE) staff and the number of enrolled students as counted on the first Wednesday in October of each year.
- Provide the staff-to-student ratio of certificated staff providing direct services to students at schools with a concentration of unduplicated students that is 55 percent or less and the staff-to-student ratio of certificated staff providing direct services to students at schools with a concentration of unduplicated students that is greater than 55 percent, as applicable to the LEA. The LEA may group its schools by grade span (Elementary, Middle/Junior High, and High Schools), as applicable to the LEA. The staff-to-student ratio must be based on the number of FTE staff and the number of enrolled students as counted on the first Wednesday in October of each year.

# **Action Tables**

Complete the Data Entry Table for each action in the LCAP. The information entered into this table will automatically populate the other Action Tables. Information is only entered into the Data Entry Table, the Annual Update Table, the Contributing Actions Annual Update Table, and the LCFF Carryover Table. With the exception of the Data Entry Table, the word "input" has been added to column headers to aid in identifying the column(s) where information will be entered. Information is not entered on the remaining Action tables.

The following tables are required to be included as part of the LCAP adopted by the local governing board or governing body:

• Table 1: Total Planned Expenditures Table (for the coming LCAP Year)

- Table 2: Contributing Actions Table (for the coming LCAP Year)
- Table 3: Annual Update Table (for the current LCAP Year)
- Table 4: Contributing Actions Annual Update Table (for the current LCAP Year)
- Table 5: LCFF Carryover Table (for the current LCAP Year)

Note: The coming LCAP Year is the year that is being planned for, while the current LCAP year is the current year of implementation. For example, when developing the 2022–23 LCAP, 2022–23 will be the coming LCAP Year and 2021–22 will be the current LCAP Year.

# **Data Entry Table**

The Data Entry Table may be included in the LCAP as adopted by the local governing board or governing body, but is not required to be included. In the Data Entry Table, input the following information for each action in the LCAP for that applicable LCAP year:

- LCAP Year: Identify the applicable LCAP Year.
- **1. Projected LCFF Base Grant**: Provide the total amount of LCFF funding the LEA estimates it will receive for the coming school year, excluding the supplemental and concentration grants and the add-ons for the Targeted Instructional Improvement Grant Program and the Home to School Transportation Program, pursuant to 5 *CCR* Section 15496(a)(8).

See *EC* sections 2574 (for COEs) and 42238.02 (for school districts and charter schools), as applicable, for LCFF apportionment calculations.

- 2. Projected LCFF Supplemental and/or Concentration Grants: Provide the total amount of LCFF supplemental and concentration
  grants the LEA estimates it will receive on the basis of the number and concentration of unduplicated students for the coming school
  year.
- 3. Projected Percentage to Increase or Improve Services for the Coming School Year: This percentage will not be entered; it is calculated based on the Projected LCFF Base Grant and the Projected LCFF Supplemental and/or Concentration Grants, pursuant to 5 CCR Section 15496(a)(8). This is the percentage by which services for unduplicated pupils must be increased or improved as compared to the services provided to all students in the coming LCAP year.
- LCFF Carryover Percentage: Specify the LCFF Carryover Percentage identified in the LCFF Carryover Table from the prior LCAP year. If a carryover percentage is not identified in the LCFF Carryover Table, specify a percentage of zero (0.00%).
- Total Percentage to Increase or Improve Services for the Coming School Year: This percentage will not be entered; it is calculated
  based on the Projected Percentage to Increase or Improve Services for the Coming School Year and the LCFF Carryover —

Percentage. This is the percentage by which the LEA must increase or improve services for unduplicated pupils as compared to the services provided to all students in the coming LCAP year.

- **Goal #**: Enter the LCAP Goal number for the action.
- Action #: Enter the action's number as indicated in the LCAP Goal.
- Action Title: Provide a title of the action.
- Student Group(s): Indicate the student group or groups who will be the primary beneficiary of the action by entering "All," or by entering a specific student group or groups.
- **Contributing to Increased or Improved Services?:** Type "Yes" if the action **is** included as contributing to meeting the increased or improved services; OR, type "No" if the action is **not** included as contributing to meeting the increased or improved services.
- If "Yes" is entered into the Contributing column, then complete the following columns:
  - Scope: The scope of an action may be LEA-wide (i.e., districtwide, countywide, or charterwide), schoolwide, or limited. An action that is LEA-wide in scope upgrades the entire educational program of the LEA. An action that is schoolwide in scope upgrades the entire educational program of a single school. An action that is limited in its scope is an action that serves only one or more unduplicated student groups.
  - Unduplicated Student Group(s): Regardless of scope, contributing actions serve one or more unduplicated student groups. Indicate one or more unduplicated student groups for whom services are being increased or improved as compared to what all students receive.
  - Location: Identify the location where the action will be provided. If the action is provided to all schools within the LEA, the LEA must indicate "All Schools." If the action is provided to specific schools within the LEA or specific grade spans only, the LEA must enter "Specific Schools" or "Specific Grade Spans." Identify the individual school or a subset of schools or grade spans (e.g., all high schools or grades transitional kindergarten through grade five), as appropriate.
- **Time Span**: Enter "ongoing" if the action will be implemented for an indeterminate period of time. Otherwise, indicate the span of time for which the action will be implemented. For example, an LEA might enter "1 Year," or "2 Years," or "6 Months."
- **Total Personnel**: Enter the total amount of personnel expenditures utilized to implement this action.
- **Total Non-Personnel**: This amount will be automatically calculated based on information provided in the Total Personnel column and the Total Funds column.

- LCFF Funds: Enter the total amount of LCFF funds utilized to implement this action, if any. LCFF funds include all funds that make up an LEA's total LCFF target (i.e., base grant, grade span adjustment, supplemental grant, concentration grant, Targeted Instructional Improvement Block Grant, and Home-To-School Transportation).
  - Note: For an action to contribute towards meeting the increased or improved services requirement it must include some measure of LCFF funding. The action may also include funding from other sources, however the extent to which an action contributes to meeting the increased or improved services requirement is based on the LCFF funding being used to implement the action.
- **Other State Funds**: Enter the total amount of Other State Funds utilized to implement this action, if any.
- Local Funds: Enter the total amount of Local Funds utilized to implement this action, if any.
- Federal Funds: Enter the total amount of Federal Funds utilized to implement this action, if any.
- Total Funds: This amount is automatically calculated based on amounts entered in the previous four columns.
- Planned Percentage of Improved Services: For any action identified as contributing, being provided on a Limited basis to
  unduplicated students, and that does not have funding associated with the action, enter the planned quality improvement anticipated for
  the action as a percentage rounded to the nearest hundredth (0.00%). A limited action is an action that only serves foster youth, English
  learners, and/or low-income students.
  - As noted in the instructions for the Increased or Improved Services section, when identifying a Planned Percentage of Improved Services, the LEA must describe the methodology that it used to determine the contribution of the action towards the proportional percentage. The percentage of improved services for an action corresponds to the amount of LCFF funding that the LEA estimates it would expend to implement the action if it were funded.

For example, an LEA determines that there is a need to analyze data to ensure that instructional aides and expanded learning providers know what targeted supports to provide to students who are foster youth. The LEA could implement this action by hiring additional staff to collect and analyze data and to coordinate supports for students, which the LEA estimates would cost \$165,000. Instead, the LEA chooses to utilize a portion of existing staff time to analyze data relating to students who are foster youth. This analysis will then be shared with site principals who will use the data to coordinate services provided by instructional assistants and expanded learning providers to target support to students. In this example, the LEA would divide the estimated cost of \$165,000 by the amount of LCFF Funding identified in the Data Entry Table and then convert the quotient to a percentage. This percentage is the Planned Percentage of Improved Service for the action.

## **Contributing Actions Table**

As noted above, information will not be entered in the Contributing Actions Table; however, the 'Contributing to Increased or Improved Services?' column will need to be checked to ensure that only actions with a "Yes" are displaying. If actions with a "No" are displayed or if actions that are contributing are not displaying in the column, use the drop-down menu in the column header to filter only the "Yes" responses.

# Annual Update Table

In the Annual Update Table, provide the following information for each action in the LCAP for the relevant LCAP year:

• Estimated Actual Expenditures: Enter the total estimated actual expenditures to implement this action, if any.

# **Contributing Actions Annual Update Table**

In the Contributing Actions Annual Update Table, check the 'Contributing to Increased or Improved Services?' column to ensure that only actions with a "Yes" are displaying. If actions with a "No" are displayed or if actions that are contributing are not displaying in the column, use the drop-down menu in the column header to filter only the "Yes" responses. Provide the following information for each contributing action in the LCAP for the relevant LCAP year:

- 6. Estimated Actual LCFF Supplemental and/or Concentration Grants: Provide the total amount of LCFF supplemental and concentration grants the LEA estimates it will actually receive based on of the number and concentration of unduplicated students in the current school year.
- Estimated Actual Expenditures for Contributing Actions: Enter the total estimated actual expenditure of LCFF funds used to implement this action, if any.
- Estimated Actual Percentage of Improved Services: For any action identified as contributing, being provided on a Limited basis only to unduplicated students, and that does not have funding associated with the action, enter the total estimated actual quality improvement anticipated for the action as a percentage rounded to the nearest hundredth (0.00%).
  - Building on the example provided above for calculating the Planned Percentage of Improved Services, the LEA in the example implements the action. As part of the annual update process, the LEA reviews implementation and student outcome data and determines that the action was implemented with fidelity and that outcomes for foster youth students improved. The LEA reviews the original estimated cost for the action and determines that had it hired additional staff to collect and analyze data and to coordinate supports for students that estimated actual cost would have been \$169,500 due to a cost of living adjustment. The LEA would divide the estimated actual cost of \$169,500 by the amount of LCFF Funding identified in the Data Entry Table and then convert the quotient to a percentage. This percentage is the Estimated Actual Percentage of Improved Services for the action.

# LCFF Carryover Table

• 9. Estimated Actual LCFF Base Grant: Provide the total amount of LCFF funding the LEA estimates it will receive for the current school year, excluding the supplemental and concentration grants and the add-ons for the Targeted Instructional Improvement Grant Program and the Home to School Transportation Program, pursuant to 5 *CCR* Section 15496(a)(8).

10. Total Percentage to Increase or Improve Services for the Current School Year: This percentage will not be entered. The
percentage is calculated based on the amounts of the Estimated Actual LCFF Base Grant (9) and the Estimated Actual LCFF
Supplemental and/or Concentration Grants (6), pursuant to 5 CCR Section 15496(a)(8), plus the LCFF Carryover – Percentage from
the prior year. This is the percentage by which services for unduplicated pupils must be increased or improved as compared to the
services provided to all students in the current LCAP year.

### **Calculations in the Action Tables**

To reduce the duplication of effort of LEAs, the Action Tables include functionality such as pre-population of fields and cells based on the information provided in the Data Entry Table, the Annual Update Summary Table, and the Contributing Actions Table. For transparency, the functionality and calculations used are provided below.

#### **Contributing Actions Table**

- 4. Total Planned Contributing Expenditures (LCFF Funds)
  - This amount is the total of the Planned Expenditures for Contributing Actions (LCFF Funds) column
- 5. Total Planned Percentage of Improved Services
  - This percentage is the total of the Planned Percentage of Improved Services column
- Planned Percentage to Increase or Improve Services for the coming school year (4 divided by 1, plus 5)
  - This percentage is calculated by dividing the Total Planned Contributing Expenditures (4) by the Projected LCFF Base Grant (1), converting the quotient to a percentage, and adding it to the Total Planned Percentage of Improved Services (5).

### **Contributing Actions Annual Update Table**

Pursuant to *EC* Section 42238.07(c)(2), if the Total Planned Contributing Expenditures (4) is less than the Estimated Actual LCFF Supplemental and Concentration Grants (6), the LEA is required to calculate the difference between the Total Planned Percentage of Improved Services (5) and the Total Estimated Actual Percentage of Improved Services (7). If the Total Planned Contributing Expenditures (4) is equal to or greater than the Estimated Actual LCFF Supplemental and Concentration Grants (6), the Difference Between Planned and Estimated Actual Percentage of Improved Services will display "Not Required."

- 6. Estimated Actual LCFF Supplemental and Concentration Grants
  - This is the total amount of LCFF supplemental and concentration grants the LEA estimates it will actually receive based on of the number and concentration of unduplicated students in the current school year.
- 4. Total Planned Contributing Expenditures (LCFF Funds)
  - This amount is the total of the Last Year's Planned Expenditures for Contributing Actions (LCFF Funds)

- 7. Total Estimated Actual Expenditures for Contributing Actions
  - This amount is the total of the Estimated Actual Expenditures for Contributing Actions (LCFF Funds)
- Difference Between Planned and Estimated Actual Expenditures for Contributing Actions (Subtract 7 from 4)
  - This amount is the Total Estimated Actual Expenditures for Contributing Actions (7) subtracted from the Total Planned Contributing Expenditures (4)
- 5. Total Planned Percentage of Improved Services (%)
  - This amount is the total of the Planned Percentage of Improved Services column
- 8. Total Estimated Actual Percentage of Improved Services (%)
  - o This amount is the total of the Estimated Actual Percentage of Improved Services column
- Difference Between Planned and Estimated Actual Percentage of Improved Services (Subtract 5 from 8)
  - This amount is the Total Planned Percentage of Improved Services (5) subtracted from the Total Estimated Actual Percentage of Improved Services (8)

### LCFF Carryover Table

- 10. Total Percentage to Increase or Improve Services for the Current School Year (6 divided by 9 + Carryover %)
  - This percentage is the Estimated Actual LCFF Supplemental and/or Concentration Grants (6) divided by the Estimated Actual LCFF Base Grant (9) plus the LCFF Carryover Percentage from the prior year.
- 11. Estimated Actual Percentage of Increased or Improved Services (7 divided by 9, plus 8)
  - This percentage is the Total Estimated Actual Expenditures for Contributing Actions (7) divided by the LCFF Funding (9), then converting the quotient to a percentage and adding the Total Estimated Actual Percentage of Improved Services (8).
- 12. LCFF Carryover Dollar Amount LCFF Carryover (Subtract 11 from 10 and multiply by 9)
  - If the Estimated Actual Percentage of Increased or Improved Services (11) is less than the Estimated Actual Percentage to Increase or Improve Services (10), the LEA is required to carry over LCFF funds.

The amount of LCFF funds is calculated by subtracting the Estimated Actual Percentage to Increase or Improve Services (11) from the Estimated Actual Percentage of Increased or Improved Services (10) and then multiplying by the Estimated Actual LCFF Base Grant (9). This amount is the amount of LCFF funds that is required to be carried over to the coming year.

- 13. LCFF Carryover Percentage (12 divided by 9)
  - This percentage is the unmet portion of the Percentage to Increase or Improve Services that the LEA must carry over into the coming LCAP year. The percentage is calculated by dividing the LCFF Carryover (12) by the LCFF Funding (9).

California Department of Education January 2022